

# **CVSA and FMCSA Data Quality Training**

CVSA Annual Workshop Information Systems Users Workshop April 7, 2014





## **Data Quality Supports FMCSA Safety Programs**

Crash and inspection data are critical to FMCSA's datadriven safety systems that help the Agency prevent crashes, injuries, and fatalities related to commercial motor vehicles



Safety Measurement System (SMS)

**New Applicant Screening (NAS)** 

**Inspection Selection System (ISS)** 

**Driver Information Resource (DIR)** 

Pre-Employment Screening Program (PSP)

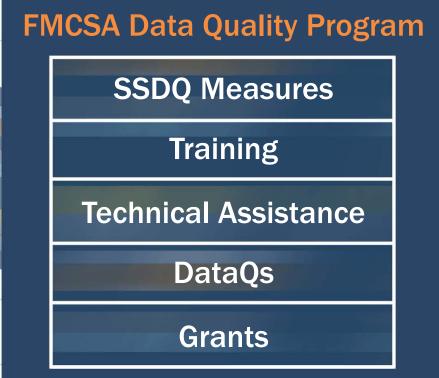
**Driver Safety Measurement System (DSMS)** 





# State Safety Data Quality (SSDQ) Program

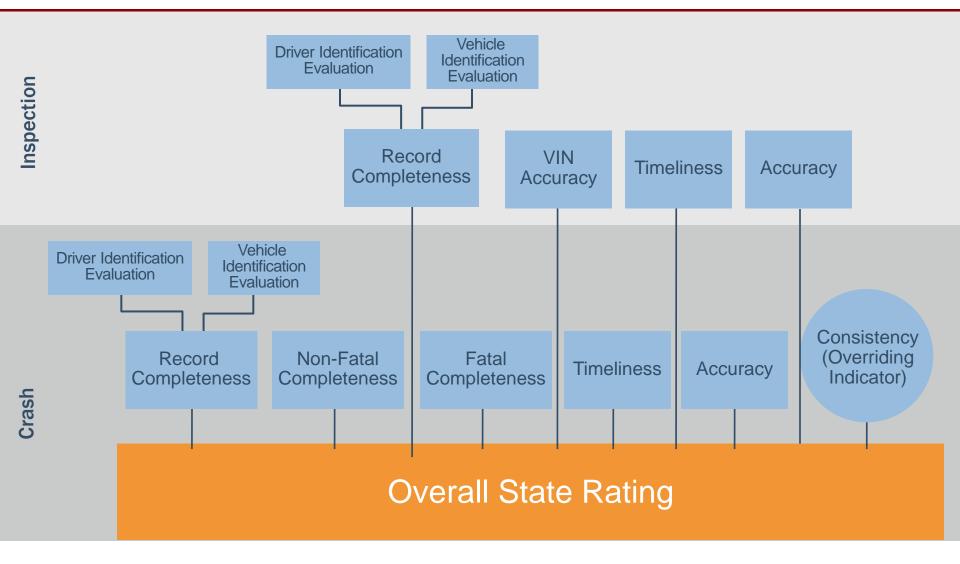
The FMCSA Data Quality Program offers a toolbox of improvement tactics to meet States' varying needs







#### **SSDQ Measures**





# The SSDQ Measures that Support SMS BASICs

- **Inspection Accuracy**
- **Inspection Timeliness**
- Non-Fatal Crash Completeness
- **Fatal Crash Completeness**
- Crash Accuracy
- **Crash Timeliness**
- Crash/Inspection **Record Completeness**

#### **Driver Information**

















#### **Unsafe Driving**







**Hours-of-Service Compliance** 





**Driver Fitness** 





Controlled Substances/Alcohol





Vehicle Maintenance





**Hazardous Materials Compliance** 





**Crash Indicator** 













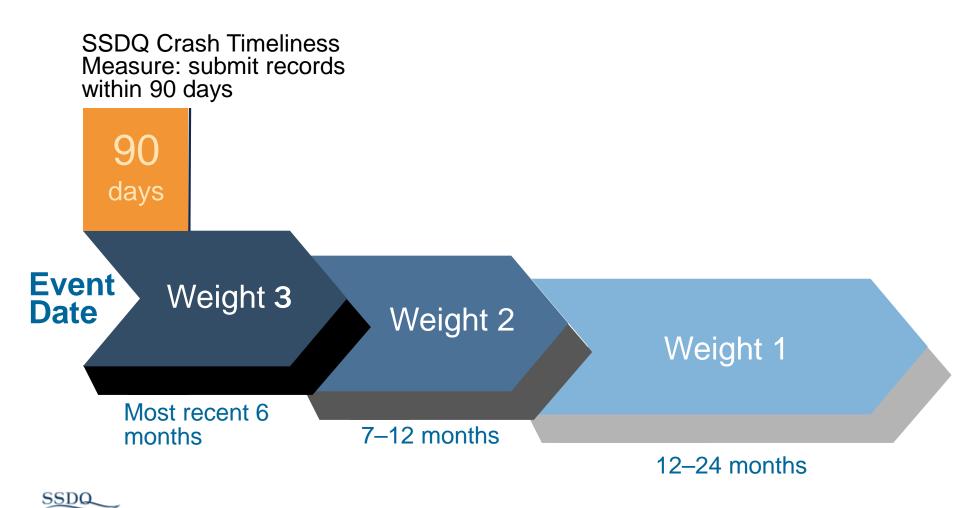






#### **Why Timeliness Matters**

#### **SMS Weights Crashes by Time**



#### **SSDQ** Results

- SSDQ results updated monthly and available online (February 2014)
- Map changes monthly and is a barometer for national data quality





## **Data Quality Trends**

- Data quality is improving, but we still have work to do
- The table below shows ratings according to SSDQ measures

Measures	2004* Rating	2008* Rating	2013* Rating	2013* Record Counts
Crash Timeliness	69%	88%	91%	<b>12,483</b> late (>90 days)
Crash Accuracy	87%	96%	98%	<b>1,846</b> not matched to a carrier
CRC – Vehicle	N/A	87%	96%	5,548 missing vehicle data
CRC – Driver	N/A	81%	95%	6,935 missing driver data

<sup>\*</sup> Fiscal Year



# **Training and Technical Assistance**

FMCSA provides training to State law enforcement agencies collecting data and technical assistance to State organizations that send data to FMCSA





#### **DataQs**

Home | My DataQs | Help Center | Reports

#### My DataQs: Scott Valentine (FMCSA Administrative User)

What would you like to do?



1 Add Requests

Click the orange "Add a Request" button to request a review of FMCSA-issued data.

or

Advanced users who know the request type may click the grey "Start Advanced Form" button.

Add a Request 😜



2 Monitor Requests

Monitor the status of your request in the List of Reviews Requested below. Select "Details" to view the full request and to add or delete information. The list defaults to showing only the requests matching the currently applied search criteria displayed above the List of Reviews Requested. You can modify the search criteria by clicking the Advanced Search link.



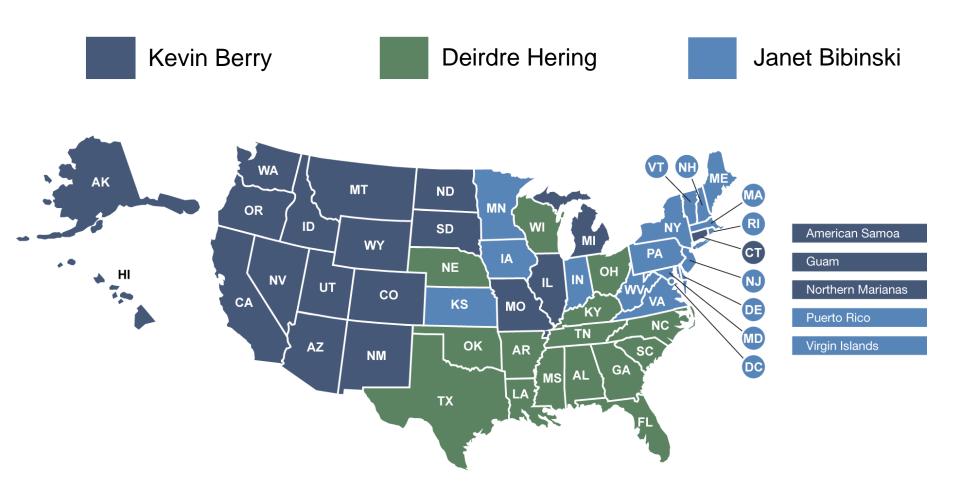
#### **Grants - SaDIP**

Safety Data Improvement Program (SaDIP) is available to States, the District of Columbia, and territories to help States with the completeness, timeliness, and accuracy of the crash and inspection data reported to FMCSA

- \$3,000,000 per year in grants
- Typically, 9–15 grants awarded per year
- 97 SaDIP grants awarded to 36 States since the program began in 2006



# **Meet Your DQ Specialist**





## **Training Overview**

#### Today's training covers:

- Reports and resources to help monitor SSDQ measures
- Examples of how States identified and improved their SSDQ
- Possibilities to improve the SSDQ ratings and the challenges we face
- Responding to Requests for Data Review received through DataQs



## **Visit the Data Quality Website**

For more information about FMCSA's Data Quality Program, please contact:

**Scott Valentine** 

scott.valentine.@dot.gov

(202) 366-4869

Data Quality Website:

http://ai.fmcsa.dot.gov/DataQuality/dataquality.asp

DataQs:

http://dataqs.fmcsa.dot.gov/

